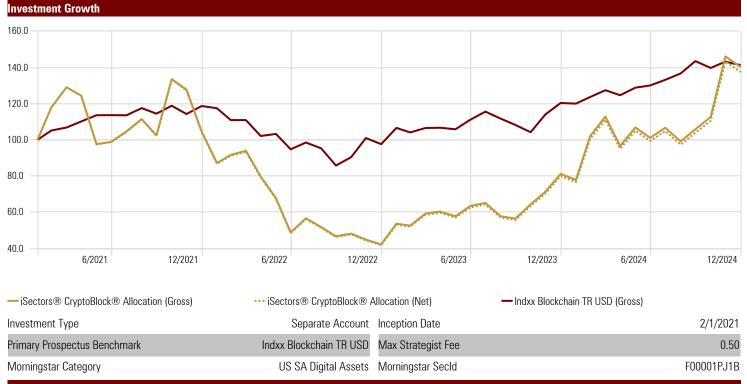
## iSectors® CryptoBlock® Allocation





## Investment Strategy

The iSectors® CryptoBlock® Allocation is a uniquely positioned investment model designed to give advisors and their clients the opportunity to take advantage of the continuous and rapid adoption of cryptocurrencies and the underlying evolution of the technology that makes them possible: blockchain technology. The model portfolio concentrates on one cryptocurrency (Bitcoin) and one market sector (technology) through widely available, liquid, and transparent ETFs.

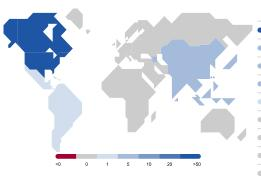
Trailing Returns							
Calculation Benchmark: Indxx Block	chain TR USD						
	YTD	1 Year	3 Years	5 Years	10 Years	15 Years	Since Incept
iSectors CryptoBlock (Gross)	72.65	72.65	10.26	_	_	_	9.02
iSectors CryptoBlock (Net)	71.82	71.82	9.71	_	_	-	8.48
Indxx Blockchain TR USD	17.38	17.38	5.98	11.08	_	—	9.23
Risk Statistics							
Time Period: 2/1/2021 to 12/31/2024							
		Inv					Bmk1
			Gross		Net		DITIKT
Std Dev		46.85			46.85		15.53
Correlation		0.47			0.47		1.00
Alpha		6.21			5.71		0.00
Sharpe Ratio		0.34			0.33		0.44
Max Drawdown		-68.36		-68.56			-27.79
Max Drawdown Peak Date		11/1/2021			11/1/2021		11/1/2021
Max Drawdown Valley Date		12/31/2022			12/31/2022		9/30/2022
Max Drawdown # of Periods		14.00			14.00		11.00
Calmar Ratio		0.13			0.12		0.33

## iSectors® CryptoBlock® Allocation



Equity Regional Exposure - iSectors® CryptoBlock® Allocation

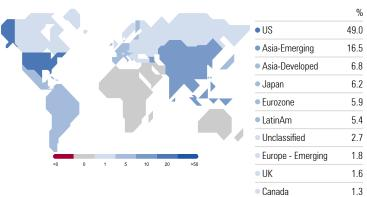
## Portfolio Date: 12/31/2024



	%
<ul> <li>North America</li> </ul>	75.3
<ul> <li>Asia dev</li> </ul>	8.4
• Japan	6.8
<ul> <li>Asia emrg</li> </ul>	5.5
Latin America	2.4
<ul> <li>Europe dev</li> </ul>	0.8
<ul> <li>United Kingdom</li> </ul>	0.8
<ul> <li>Europe emrg</li> </ul>	0.0
<ul> <li>Africa/Middle East</li> </ul>	0.0
<ul> <li>Australasia</li> </ul>	0.0

Revenue Exposure by Region - iSectors® CryptoBlock® Allocation

Portfolio Date: 12/31/2024



Snapshot - iSectors® CryptoBlock® Allocation	Target Allocation - iSectors CryptoBlock Allocation			
Leveraged Fund	No	Portfolio Date: 12/31/2024		
Domicile	United States			%
# of Holdings	7		Bitcoin ETFs	58.80
# of Holdings	/		Ethereum ETF	3.92
Aggregated 12 Month Yield	-		Financial Services	6.19
Turnover Ratio %	12.00		Consumer Cyclical	2.08
			<ul> <li>Technology</li> </ul>	10.14
			<ul> <li>Communication Services</li> </ul>	5.56
			<ul> <li>Industrials</li> </ul>	0.40
			• Other	10.91
			• Cash	2.00
			Total	100.00

Anoi	ratione -	Sectore®	CryntoR	lock® Allocation	1

Manager Name	John Koch, CFA
Firm Phone	8004732867
Firm Web Address	www.isectors.com
Firm Street Address	5485 W. Grande Market Drive, Suite D,
Firm City	Appleton
Firm State or Province	WI

iSectors® is a suite of proprietary asset allocation models and services. iSectors®, LLC is an affiliate of Sumnicht & Associates, LLC (Sumnicht) and, as such, iSectors® and Sumnicht share certain employee services. iSectors® became registered as an investment advisor in August 2008. iSectors® is a registered trademark of Sumnicht Holdings, LLC.

The contents of this presentation are for informational purposes only. Content should not be construed as financial or investment advice on any subject matter. This is neither an offer nor a solicitation to buy and/or sell securities. Information pertaining to iSectors® operations, services, and fees is set forth in its current disclosure statement (Form ADV, Part 2 Brochure), a copy of which is available upon request.

iSectors® asset allocation models are not guaranteed and involve risk of loss. At any given point in time, the value of iSectors® asset allocation model portfolios may be worth more or less than the amount invested. Different types of investments and/or investment strategies involve varying levels of risk, and there can be no assurance that any specific investment or investment strategy (including the investments and/or investment strategies devised or undertaken by iSectors®) will be either suitable or profitable. Financial professionals are responsible for evaluating investments risks independently and for exercising independent judgement in determining whether investments are appropriate for their clients.

Past performance may not be indicative of future results. Therefore, no current or prospective investor should assume that future performance will be profitable, or equal either the performance results reflected or any corresponding historical index. Asset allocation and diversification concepts do not ensure a profit nor protect against loss in a declining market.

The historical benchmark index performance results are provided exclusively for comparison purposes to assist an advisor in determining whether the performance of a specific investment meets their respective client's investment objective(s). It should not be assumed that any account holdings will correspond directly to any comparative index. Index performance results do not reflect the impact of taxes. Indexes are not available for direct investment. Index performance results are compiled directly by each respective index and obtained by iSectors® from reliable sources. Index performance has not been independently verified by iSectors®. iSectors® models are based primarily on index ETFs that can neither outperform nor underperform their benchmark index. We provide benchmark indexes that are well known for comparison purposes only.

Net Performance results reflect the deduction of the iSectors® Strategist Fee. Actual client results will be lower based on fees for platform, advisory, transaction, and custodial services that are not set at (and may not be known at) the iSectors® level. Additionally, if your account (through your adviser or otherwise) does not fully follow a specific iSectors® model, performance would also, of course, further differ. Please consult your financial adviser for fees applicable to your account. ERISA (group retirement) accounts are subject to additional recordkeeping and/or administrative fees.

Sumnicht & Associates / iSectors® (the "Firm") claims compliance with the Global Investment Performance Standards (GIPS®). GIPS® is a registered trademark of CFA Institute. CFA Institute does not endorse or promote this organization, nor does it warrant accuracy or quality of the content contained herein. To obtain a GIPS® composite report and/or the Firm's list of composite descriptions contact John Koch, Chief Investment Officer, at (920) 257-5170.

You should not assume that any discussion or information contained in this presentation serves as the receipt of, or as a substitute for, personalized investment advice from an investment professional. This presentation has not been reviewed, submitted for review before, or otherwise approved by FINRA, the SEC or any state or provincial securities regulators.